

UK Mobile Devices

Market Profile

Reference Code: 183-0396

Publication Date: 01/01/2002

www.datamonitor.com

Datamonitor USA

1 Park Avenue 14th Floor New York, NY 10016-5802 USA

t: +1 212 686 7400 f: +1 212 686 2626 e: profiles@datamonitor.com Datamonitor Europe Charles House 108-110 Finchley Road London NW3 5JJ United Kingdom

t: +44 20 7675 7000 f: +44 20 7675 7500 e: profiles@datamonitor.com Datamonitor Germany Messe Turm Box 23 60308 Frankfurt Deutschland

t: +49 69 9754 4517 f: +49 69 9754 4900 e: profiles@datamonitor.com Datamonitor Hong Kong Room 2413-18, 24/F Shui On Centre 6-8 Harbour Road Hong Kong

t: +852 2520 1177 f: +852 2520 1165 e: profiles@datamonitor.com ABOUT DATAMONITOR



About Datamonitor

Datamonitor is a leading business information company specializing in industry analysis.

Through its proprietary databases and wealth of expertise, Datamonitor provides clients with unbiased expert analysis and in depth forecasts for six industry sectors: Healthcare, Technology, Automotive, Energy, Consumer Markets, and Financial Services.

The company also advises clients on the impact that new technology and eCommerce will have on their businesses.

Datamonitor maintains its headquarters in London, and regional offices in New York, Frankfurt, and Hong Kong. The company serves the world's largest 5000 companies. For more data and analysis on this or related subjects, please visit www.datamonitor.com or email **profiles@datamonitor.com**.

© Datamonitor. All Rights Reserved.

This publication is available on a single user license only. A Single-User License allows clients to place purchased report on one (1) computer system and NOT make use of the report on a corporate computer network. No part of this publication may be reproduced, stored in a retrieval system or transmitted in any form by any means, electronic, mechanical, photocopying, recording or otherwise, without the prior permission of the publisher, Datamonitor plc.

The facts of this report are believed to be correct at the time of publication but cannot be guaranteed. Please note that the findings, conclusions and recommendations that Datamonitor delivers will be based on information gathered in good faith from both primary and secondary sources, whose accuracy we are not always in a position to guarantee. As such Datamonitor can accept no liability whatever for actions taken based on any information that may subsequently prove to be incorrect.

UK Mobile Devices Publication Date: 01/01/2002 Reference Code: 183-0396 Page 2 TABLE OF CONTENTS



Table of contents

CHAPTER 1	Executive Summary	4
CHAPTER 2	Market Overview	5
CHAPTER 3	Market Volume	6
CHAPTER 4	Market Sector	7
CHAPTER 5	Competitive Landscape	8
CHAPTER 6	Leading Companies	9
CHAPTER 7	Market Forecast	10

UK MOBILE DEVICES: EXECUTIVE SUMMARY



SIC 4812 Radiotelephone Communications NAICS Codes: 51333, 513321, 513322

CHAPTER 1 EXECUTIVE SUMMARY

Market Volume

The United Kingdom Mobile Devices market reached a volume of 26 Shipments (Mn) in 2000.

Market Sector Mobile Phones is the largest sector of the United Kingdom Mobile Devices market, representing 94.5% of the market in volume terms.

Market Forecast

In 2006 the United Kingdom Mobile Devices market is forecast to reach a volume of 47 Shipments (Mn), an increase of 44.9% since 2001.

UK MOBILE DEVICES: MARKET OVERVIEW



SIC 4812 Radiotelephone Communications NAICS Codes: 51333, 513321, 513322

CHAPTER 2 MARKET OVERVIEW

The United Kingdom Mobile Devices market reached a volume of 26 million shipments in 2000. In 2006 the market is forecast to reach a volume of 47 million shipments, an increase of 44.9% since 2001. The compound annual growth rate of the market in the period 2001-2006 is predicted to be 7.7%.

In Europe, the United Kingdom mobile phones market is second only to Germany. Mobile phones make up by far the largest sector of the market and have driven growth in the United Kingdom. However, the sector has become saturated and growth has stagnated. The handheld sector is smaller but will show good levels of growth, aided by the United Kingdom showing the quickest uptake of GPRS in Europe.

In the period 2001-2006 the United Kingdom mobile devices market will begin to stagnate. Growth will be strong up to 2003 but it is after this when growth rates will significantly decline as the market becomes saturated. Growth rates will be initially driven by GPRS, then by the launch of third generation (3G) mobile devices.



UK MOBILE DEVICES: MARKET VOLUME

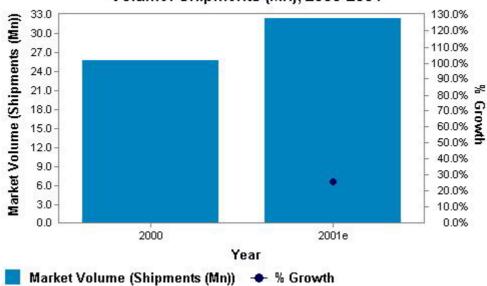
SIC 4812 Radiotelephone Communications NAICS Codes: 51333, 513321, 513322

CHAPTER 3 MARKET VOLUME

The United Kingdom Mobile Devices market reached a volume of 26 Shipments (Mn) in 2000. The compound annual growth rate of the market in the period 2000-2001 was 26.0%.

United Kingdom Mobil	e Devices Market Volume: Shipments (Mn), 2000-	2001
Year	Market Volume (Shipments (Mn))	% Growth
2000	25.8	
2001e	32.5	26.00%

CAGR, 2000-2001 26.0%



United Kingdom Mobile Devices Market Volume: Shipments (Mn), 2000-2001



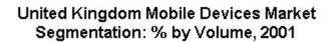
UK MOBILE DEVICES: MARKET SECTOR

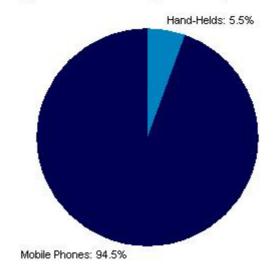
SIC 4812 Radiotelephone Communications NAICS Codes: 51333, 513321, 513322

CHAPTER 4 MARKET SECTOR

Mobile Phones is the largest sector of the United Kingdom Mobile Devices market, representing 94.5% of the market in volume terms. Hand-Helds is the smallest sector of the United Kingdom Mobile Devices market, representing 5.5% of the market in volume terms.

United Kingdom Mobile Devices Market Segmentation: % by Volume, 2001				
Sector	% Share			
Hand-Helds	5.50%			
Mobile Phones	94.50%			





UK MOBILE DEVICES: COMPETITIVE LANDSCAPE



SIC 4812 Radiotelephone Communications NAICS Codes: 51333, 513321, 513322

CHAPTER 5 COMPETITIVE LANDSCAPE

There are a number of companies that operate in the United Kingdom market. Nokia is the market leader and its main strengths include its strong product portfolio and high level of customer loyalty. Other leading companies include Motorola and Sony-Ericsson, although they do lag behind Nokia.

In addition to the leading companies, Palm, Casio, Handspring, Compaq, and Psion operate within the hand-held devices sector of the market. Although a much smaller sector it is expected to experience encouraging levels of growth. As the market for mobile phones is becoming saturated in the United Kingdom companies may look to hand-held devices, such as PDAs, in order increase revenues. Hand-held devices will also become more attractive to the consumer with the launch of 2.5 G and 3G technologies.

UK MOBILE DEVICES: LEADING COMPANIES



SIC 4812 Radiotelephone Communications NAICS Codes: 51333, 513321, 513322

CHAPTER 6 LEADING COMPANIES

Nokia Motorola Sony-Ericsson Siemens Samsung Palm Psion Handspring Casio Compaq

UK MOBILE DEVICES: MARKET FORECAST



SIC 4812 Radiotelephone Communications NAICS Codes: 51333, 513321, 513322

CHAPTER 7 MARKET FORECAST

In 2006 the United Kingdom Mobile Devices market is forecast to reach a volume of 47 Shipments (Mn), an increase of 44.9% since 2001. The compound annual growth rate of the market in the period 2001-2006 is predicted to be 7.7%.

United Kingdom Mobile Devices Market Volume Forecast: Shipments (Mn), 2001-2006				
Year	Market Volume Forecast (Shipments (Mn))	% Growth		
2001	32.5	26.00%		
2002	38.3	17.80%		
2003	43.7	14.10%		
2004	45.6	4.30%		
2005	47	3.10%		
2006	47.1	0.20%		

CAGR, 2001-2006 7.7%

